



CSC-X Joint Casing System

Heat shrinkable casing system for pre-foamed pre-insulated pipe joints.

For more than 45 years, Canusa-CPS has been a leading developer and manufacturer of specialty pipeline coatings for the sealing and corrosion protection of pipeline joints and other substrates. Canusa-CPS high performance products are manufactured to the highest quality standards and are available in a number of configurations to accommodate many specific project applications.

Product Description

The Canusa SuperCase type, CSC-X is a fully heat shrinkable crosslinked joint casing system designed to provide effective sealing and protection of field joints on pre-insulated pipelines. The CSC-X system combines a crosslinked, high density polyethylene (HDPE) outer casing with high strength adhesive and shrink film applied as the first layer on the foam to provide an effective and proven long term double seal of the insulated field joint area.

The system is fully certified to EN 489 requirements, has an extensive track record of performance on insulated pipelines in the District Heating/Cooling and Oil and Gas industries and provides many benefits in terms of performance and installation flexibility as follows.

Features & Benefits

Crosslinked Joint Casing System

The CSC-X fully shrinkable outer casing is constructed with a thick crosslinked HDPE to provide effective long term mechanical protection of the foam layer. The crosslinked HDPE ensures that the system will not be susceptible to shrinking prior to application in hot climates, as can be the case with other non-crosslinked joint casing systems. Crosslinking of the HDPE joint casing also ensures that it will remain tightly conformed to the foam and jacket pipe over the lifetime of the system.



100% Non-Destructive Foamed Joint Inspection

The CSC-X system is applied after the joint cavity is filled with polyurethane foam, either with a removable mold or with pre-formed foam half shells. This allows the foam to be fully inspected prior to casing application ensuring a properly foamed field joint each and every time.

EN 489 Certified Double Seal

The double sealed CSC-X system has been fully tested and certified to EN 489 standards for up to PE 1200 (1200 mm O.D.) casing pipe sizes.

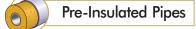
Available in Wraparound Form

The CSC-X system is also available in wraparound (open-type) form for the repair of insulated pipeline coatings and for other specialized installation requirements. This configuration is supplied with Canusa-CPS field bonding technology, which allows for the opentype CSC-X casing to be wrapped around the pipe and bonded into a tube while on the pipe. This provides an effective solution for the repair of such pipelines or for other requirements where the pipe has already been welded and it is not possible to apply a tubular product onto the pipe.

Optional Canusa-CPS PUF Mold and Half Shells

Canusa-CPS also offers CHS Canusa Half Shells. A full line of preformed polyurethane foam half shells, as well as lightweight wraparound re-usable foam mold technology is available to allow for efficient and effective foaming of the joints prior to CSC-X casing system installation.

Applications






Configurations





Pipe Sizes



Approvals



CSC-X Joint Casing System Features





CSC-X is Installed After Foaming

- · Allows 100% Inspection of foam
- · Avoids need to drill holes into casing required for foam injection and venting



Shrink Film

- · Quick and easy to install
- Provides primary sealing of joint foam (Shrink together with CSC-X Joint



- · Ensures strong, watertight seal
- Provides excellent resistance to soil stresses



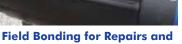
- Crosslinked material provides very fast response and shortens installation time
- · Excellent resistance to mechanical forces such as impact, indentation and other soil stresses
- Retains its shape and hoop stress over the lifetime of the pipe system
- · Does not pre-shrink when exposed to sunlight heat
- Excellent resistance to burning

Other Key Advantages/Options






CSC-X Field Bonder



Other Specialized Applications*

- Allows for open-type (non-tubular) CSC-X to be applied to pipe after pipe joints are welded together
- · Great for repairs or to reduce shipping costs as CSC-X open-type casings are shipped as flat sheets as opposed to tubes





Molded Foaming*

- Complete size range of Canusa foam molds (CFM) is available
- · Canusa provides PU foaming materials
- · Molds are light and easy to handle

CSC-X Foam Half-Shells



Pre-Formed Foam Half-Shells*

- Complete size range of Canusa half-shells (CHS) is available
- · Eliminates joint foaming in the field

* Please consult with your local Canusa-CPS Representative for specific project requirements.

System Components and Sizing Guidelines

		CSC-X System:		ering Informat	Ordering Information and Standard	Dimensions	ions		
		CSC-X Casing	sing				Accessory N	Accessory Materials (Kit)	
Pine						S	Shrink Film	Adhesive Strips	Tension Tape
<u>}</u>	Ordering Info	Supplied Size	Recovered Size	Supplied Length ¹	Ordering Info (Kit)	Length	Width ²	Length	Width
						(mm)	(mm)	(mm)	(mm)
06	CSC-X 90-700 BK/2	105	85	750	CSC-X Kit 90 - 500	395	200	2 × 315	ı
110	CSC-X 110-700 BK/2	125	100	750	CSC-X Kit 110 - 500	475	200	2 × 380	ı
125	CSC-X 125-750 BK/2	145	115	750	CSC-X Kit 125 - 500	530	200	2 × 430	
140	CSC-X 140-750 BK/2	160	125	750	CSC-X Kit 145 - 500	290	500	2 × 480	ı
160	CSC-X 160-750 BK/2	190	145	750	CSC-X Kit 160 - 500	670	500	2 × 545	ı
180	CSC-X 180-750 BK/2	210	160	750	CSC-X Kit 180 - 500	745	200	2×610	1
200	CSC-X 200-750 BK/2	230	175	750	CSC-X Kit 200 - 500	825	200	2 × 680	1
225	CSC-X 225-750 BK/2	260	200	750	CSC-X Kit 225 - 500	925	200	2 × 760	
250	CSC-X 250-750 BK/2	290	220	750	CSC-X Kit 250 - 500	1020	500	2 × 845	ı
280	CSC-X 280-750 BK/2	320	240	750	CSC-X Kit 280 - 500	1140	500	2 × 940	ı
315	CSC-X 315-750 BK/2	355	265	750	CSC-X Kit 315 - 500	1300	900	2 × 1055	ı
355	CSC-X 355-750 BK/3	395	330	750	CSC-X Kit 355 - 500	1455	200	2 × 1185	2 × 5
400	CSC-X 400-750 BK/3	450	375	750	CSC-X Kit 400 - 500	1635	200	2 × 1335	2 × 5
450	CSC-X 450-750 BK/3	500	415	750	CSC-X Kit 450 - 500	1830	200	2 × 1500	2 × 5
200	CSC-X 500-750 BK/3	555	460	750	CSC-X Kit 500 - 500	2025	200	2 × 1665	2 × 5
520	CSC-X 520-750 BK/3	575	475	750	CSC-X Kit 520 - 500	2105	200	2 × 1730	2 × 5
260	CSC-X 560-750 BK/3	615	510	750	CSC-X Kit 560 - 500	2260	200	2 × 1860	2 × 5
630	CSC-X 630-750 BK/3	069	570	750	CSC-X Kit 630 - 500	2535	200	2 × 2090	2 × 5
710	CSC-X 710-750 BK/3	780	645	750	CSC-X Kit 710 - 500	2870	200	2 × 2355	2 × 5
800	CSC-X 800-750 BK/4	875	720	750	CSC-X Kit 800 - 500	3225	200	2 × 2650	1 × 66
860	CSC-X 860-750 BK/4	935	770	750	CSC-X Kit 860 - 500	3460	200	2 × 2850	1 × 66
006	CSC-X 900-750 BK/4	066	815	750	CSC-X Kit 900 - 500	3615	200	2 × 2980	1 × 66
1000	CSC-X 1000-750 BK/4	1090	006	750	CSC-X Kit 1000 - 500	4030	200	2 × 3310	1 × 66
1100	CSC-X 1100-750 BK/4	1195	980	750	CSC-X Kit 1100 - 500	4425	200	2 × 3635	1 × 66
1200	CSC-X 1200-750 BK/4	1300	1065	750	CSC-X Kit 1200 - 500	4815	200	2 × 3965	1 × 66
				Spec	Special Orders				
XXX	CSC-X XXX-YYY BK/A			YYY - 600, 800	CSC-X Kit XXX - ZZZ		ZZZ - 300, 400, 600		
1 Optional CSC-X 2 Optional Shrink	¹ Optional CSC-X Length: 600mm ² Optional Shrink Film Widths include 300mm, 400mm, 600mm	0mm, 600mm		XXX - PE Size (mm)	Width (mm)		ZZZ - Nominal Shrink Film Width (mm) A - Nominal Casing Thickness (mm)	ilm Width (mm) ckness (mm)	

Typical Product Properties

	71 1	Test Standard	Unit	Shrink Film Adhesive	CSC-X Adhesive
å	Softening Point	ASTM E28	°C (°F)	115 (239)	80 (176)
Adhesive	Low Temp. Flexibility	ASTM D2671	°C (°F)	-30 (-22)	-15 (5)
<u> </u>	Lap Shear @ 23°C	DIN 30672	N/cm² (psi)	6	90
A	Peel to PE @ 23°C	DIN 30672	N/cm (pli)	16 (9)	75 (43)
Backing					
≥	Specific gravity	ASTM D792		0.93	0.94
2	Tensile Strength	ASTM D638	MPa (psi)	20 (2900)	27 (3915)
മ്	Elongation	ASTM D638	%	600	600
×	Water Absorption	ASTM D570	%	< 0.05	< 0.05
ن	Hardness	ASTM D2240	Shore D	46	61
CSC.					
	Soil Stress Resistance	EN 489	Pass/Fail		Pass
Sleeve	Crosslink Level	STM2009-001	%	55 +/- 10	
	Heat Aging Tensile Strength Retention				
	(150°C, 14 days)	ISO R57	%	95	
S	Heat Aging Elongation Retention				
	(150°C, 14 days)	ISO R57	%		95

How To Order (Dimensions & Ordering Information):

	now to Order (Dimensions & Ordering Information	,	
	CSC-X XXX-YYY BK/A	CSC-X Co	asing Ordering Options
	Supplied Thickness	A - Project Specific	
		BK - Black	
~		YYY -	600, 750 or 800 mm
(Bulk)		XXX - 90 - 1200+ mm	
		Fully Shrinkal	ole Canusa SuperCase - CSC-X
Materials	CSC-X Kit XXX-ZZZ	CSC-X Accessory Materials Kit Ordering Options	
	Shrink Film Width▶	ZZZ - 30	00, 400, 500 or 600 mm
	PE Pipe Size ▶	XXX	(- 90 - 1200+ mm
Accessory	Configuration >	Complete	Accessory Material Kit
VCC6		CSC-X Accessory I	Materials Bulk Ordering Options
and ∌	Shrink Film Roll	WC-20R-B ZZZ-30 BK	Width ZZZ-300, 400, 500 , 600 mm Roll Length (m) - 30
Casing a	Adhesive Roll>	SA-B 100-15 BK	Roll Length (m) - 15, 120
	Tension Tape Roll ►	TT-B 60-C	Roll Length (m) C - 5, 66
ပိ ×	CHS AAA/BBB-CCC	CSC-X Accessory Materials Kit Ordering Options	
CSC-X	Half Shells Length▶	CCC - 300, 450 or 600 mm	
೮	PE Pipe Size	BBB - 90 - 630 mm	
	Service Pipe Size	AAA - 26.9 - 610 mm	
	Configuration>	Co	nusa Half Shells



Canada

CANUSA-CPS a division of SHAWCOR LTD. 25 Bethridge Road Toronto, Ontario M9W 1M7,

Canada Tel: +1 (416) 743-7111 Fax: +1 (416) 743-5927

U.S.A./Latin America

CANUSA-CPS a division of SHAWCOR INC. 2408 Timberloch Place Building C-8 The Woodlands, Texas 77380, U.S.A.
Tel: +1 (281) 367-8866
Fax: +1 (281) 367-4304

Europe/Middle East

CANUSA SYSTEMS a division of SHAWCOR UK LIMITED Unit 3, Sterling Park Gatwick Road Galwick Rodd Crawley, West Sussex England RH10 9QT Tel: +44 (1293) 541254 Fax: +44 (1293) 541777

Asia/Pacific

CANUSA-CPS a division of SHAWCOR INC. #05-31, Blk 52, Frontier Ubi Avenue 3 Singapore 408867

www.canusacps.com

Tel: +65-6749-8918 Fax: +65-6749-8919

Canusa warrants that the product conforms to its chemical and physical description and is appropriate for the use stated on the installation guide when used in compliance with Canusa's written instructions. Since many installation factors are beyond our control, the user shall determine the suitability of the products for the intended use and assume all risks and liabilities in connection therewith. Canusa's liability is stated in the standard terms and conditions of sale. Canusa makes no other warranty either expressed or implied. All information contained in this installation guide is to be used as a guide and is subject to change without notice. This installation guide supersedes all previous installation guides on this product. E&OE

Printed on recycled paper. Recyclable. PDS-CSCX-rev017